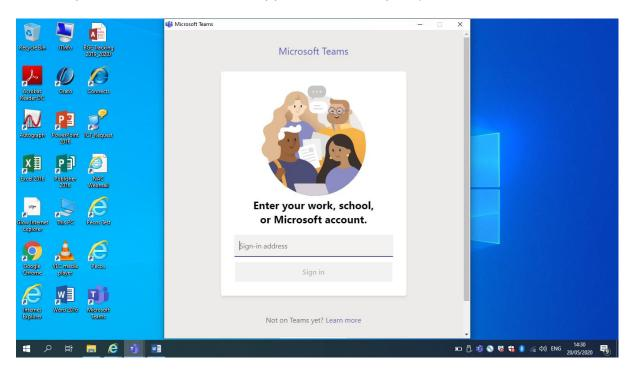
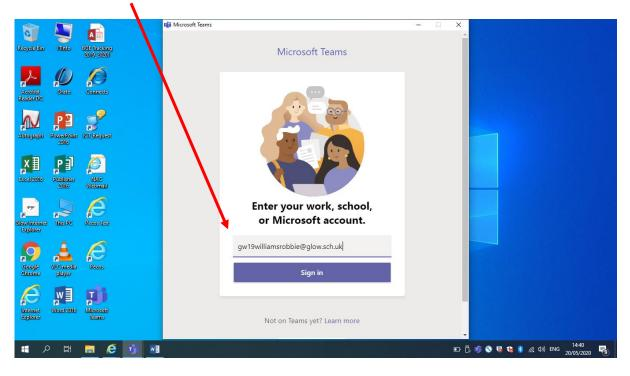


Creating a Team Using a Code

1. Open the Microsoft Teams app on the desktop of your device.

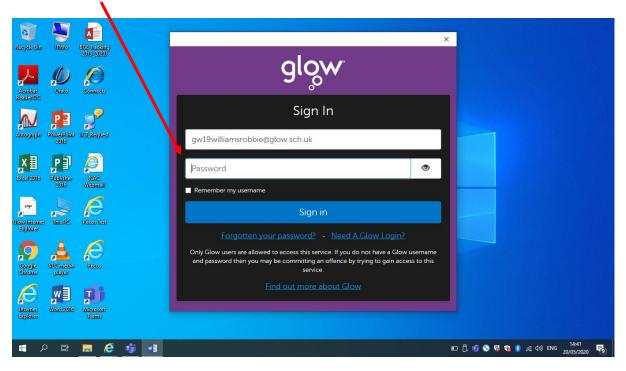


2. Type in your Glow email address and click 'Sign in'.

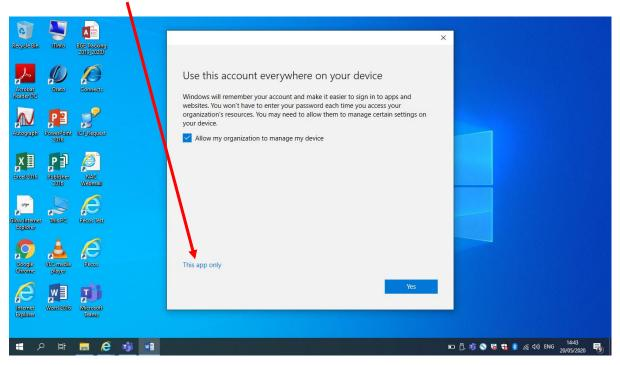




3. You will be transferred to the Glow log in page. Type in your password and then click 'Sign in'.



4. The following screen will appear and you should click 'This app only'.





5. You will now be logged in to Teams and should be able to see the following screen.

< >		Search or type a command				RW) ×
, Activity	Teams	7	Join a team			Search teams	(λ
Teams Assignments Calendar Files			Join a team with a code Enter code Got a code to join a team? Enter it above.					
Apps PHelp	📽 Join or create a team	Ø						
۶ 🖿) Ħ <u>ə 🤅</u> 💷 🕫				🖿 (), 🎼 🚫 🗟	🚼 🤔 🌈 🕼 ENG	14:46 20/05/202	0 😼

Type the code you have been given into the box to join the team. Once you've typed the code in click 'Join team'. 6. \mathbf{N}

1

$\langle \rangle$		Search or type a command		RW	- 0	×
ب Activity	Teams $ ag{7}$	Join a team	1	Search teams	Q	
Teams						
assignments		Join a team with a code				
E Calendar		rssirbh				
Files		Join team				
? Help						
	💕 Join or create a team 🔞					
) 🛱 📃 ၉ 🗾 🕫		🗆 🖞 🎼 🔇 🗟 🕻	💺 🤔 🌈 Ф») ENG	14:53 20/05/2020	5



7. You will now have access to the correct team.

